INTERCEPTOR (\$3,295.00 to \$3,995.00)

The Pedego Interceptor is America's best selling electric bike. It combines beach cruiser comfort and style with breathtaking performance and user-friendly features.



When you buy a Pedego, you're investing in:



The peace of mind of an industry leading two year warranty



Smart design and exceptional quality that lasts



Friendly customer care that goes the extra mile

Notes

Try one free! Find a dealer at pedego.com



FRAME OPTIONS AND COLORS

STEP-THRU 24"

Hunter Green

Raspberry

Seafoam

White

STEP-THRU 26"

Black

Hunter Green

Lime Green

Mineral Blue

Purple

Raspberry

Sandstone

Seafoam

Teal & Yellow Rims

White

CLASSIC 26"

Black

Brushed Aluminum

Lime Green

Neon Blue

CLASSIC 29"

Black

TIRE / WHEEL OPTIONS

Black Balloon

Brown Balloon

Creme Balloon

Mag Wheel Upgrade*

BATTERY OPTIONS

48v 10ah



48v 15ah

* 26" Models Only

KEY FEATURES



MADE FOR YOU

The first thing you notice when you ride an Interceptor is how comfortable you feel. You'll swear it was made just for you – because it was! The most important part of any Pedego is the person riding it, and the Interceptor is built with only one thing in mind: YOU.

USER-FRIENDLY

The Interceptor is fully loaded with userfriendly features that make riding even more fun. From the simple pleasure of a built-in bell, to innovative Smart Bike Technology including a bluetooth connected smartphone app; we've thought of everything!



BREATHTAKING PERFORMANCE

- A whisper quiet, 500 watt motor delivers best in class acceleration and hill climbing. The sensation of power it gives you is exhilarating.
- A state-of-the-art 48 Volt battery uses the same advanced lithium-ion cells as an electric car. It weighs less than a housecat and can take you up to 60 miles on about 10 cents worth of electricity.







1. Stop On A Dime

Powerful disc brakes can stop on a dime.



4. Relaxed HandlebarsWide, swept back handlebars allow you to sit back and relax.



2. Comfy seat

Soft saddle with a suspension seatpost for extra cushioning where it counts.



Bright Lights
Built-in front and rear lights for your safety and convenience.



3. PedalSense[®]

Twist-and-go throttle, 5 levels of pedal assist, and LCD display with USB charger.



6. Balloon TiresKevlar-belted tires help prevent flats and give you a nice, smooth ride.

More Notes...



SPECIFICATIONS

INTERCEPTOR 24" 26" 29"

Electronics

MOTOR	BLACK 48V BRUSHLESS GEARED REAR HUB MOTOR; 500 WATT NOMINAL POWER RATING; 45NM TORQUE; QUICK DISCONNECT CABLE WITH WATERPROOF CONNECTION.
BATTERY	48 VOLT 10 OR 15 AMP HOUR WITH PREMIUM LITHIUM ION 18650 CELLS; SMART BIKE TECHNOLOGY WITH ESB APP INTEGRATION; AUTO SLEEP FUNCTION AND BLUETOOTH CONNECTIVITY.
CHARGER	3 AMP SMART CHARGER WITH INTERNAL FAN AND CHARGE INDICATOR LIGHT.
CONTROLLER	48 VOLT 18 AMP SINE WAVE CONTROLLER WITH CUSTOM PEDALSENSE® SOFTWARE AND WATERPROOF CONNECTIONS.
THROTTLE	TWIST AND GO THROTTLE WITH THREADED WATERPROOF CONNECTIONS.
PEDALSENSE®	FREE RIDE MODE (NO POWER), FIVE LEVELS OF PEDAL ASSIST WITH THROTTLE OVERRIDE, AND THROTTLE ONLY MODE.
TOP SPEED	20 MPH WITH MOTOR ASSISTANCE ONLY.
DISPLAY	3.5" BACKLIT LCD SCREEN; 4 BUTTONS TO CONTROL ELECTRONICS, TOGGLE INFO DISPLAYED, AND CUSTOMIZE SETTINGS; USB CHARGING PORT; WATERPROOF THREADED CONNECTION; CUSTOM PEDALSENSE® SOFTWARE.

Drivetrain

DERAILLEUR	SHIMANO ACERA RD-M360 7-SPEED, FULL METAL CONSTRUCTION AND TEFLON COATED BUSHINGS.
CASSETTE	SHIMANO HG200 7 SPEED 12-32T; SMOOTH, LIGHT AND RELIABLE SHIFTING PERFORMANCE.
SHIFTER	SHIMANO FT55 TOURNEY LEFT HANDLE THUMB SHIFTER WITH EASY TO READ GEAR DISPLAY.
BOTTOM BRACKET	68MM X 127.5MM SQUARE TAPER SPINDLE WITH SEALED CARTRIDGE BEARINGS; STEEL CUPS AND BODY.
CHAIN	KMC HG40 1/2"X3/32" 122-128 LINKS WITH INNER PLATE CHAMFERING.
CRANK	BLACK 3 PIECE CRANK WITH 3/32" 44T INTEGRATED CHAINRING; 170MM FORGED ALUMINUM CRANK ARMS.
PEDALS	BLACK PEDEGO ALUMINUM PLATFORM PEDAL; 9/16" SPINDLE; POLYMER DU BUSHING; INTEGRATED PEDAL REFLECTORS.



SPECIFICATIONS

DI akes	_	ra	K	ᆫ	S
---------	---	----	---	---	---

CALIPERS	SHIMANO BR-M375 MECHANICAL DISC BRAKES; INTUITIVE EASY TO USE ADJUSTABILITY; 5MM HEX INBOARD PAD ADJUSTMENT; INTEGRATED CABLE STOP WITH BARREL ADJUSTER.
LEVERS	TEKTRO ERGONOMIC LEVER WITH RUBBER FINGER PADDING; INTEGRATED LEFT HAND BELL; INTEGRATED MOTOR CUT OFF SWITCH FOR MAXIMUM SAFETY.
PADS	SHIMANO RESIN WITH STEEL BACKING PLATE; OE QUALITY FOR NO-COMPROMISE DISC BRAKE PERFORMANCE.
ROTORS	SHIMANO SM-RT26; 180MM DIAMETER; ANTI LOOSENING WASHERS FOR QUICK AND SECURE ASSEMBLY; DESIGNED FOR RESIN PADS.

Components

FRAME	6061 T-6 AIRCRAFT QUALITY ALUMINUM; INTEGRATED REINFORCED REAR RACK FOR BATTERY AND STORAGE; INTERNAL CABLE AND WIRE ROUTING.
FORK	RIGID HIGH TENSILE STEEL; 1 1/8" THREADED STEERER TUBE; DISC BRAKE AND FENDER MOUNTS.
HEADSET	BLACK 1 1/8" THREADED; EC34/28.6-26TPI EC34/30
SEATPOST	BLACK 27.2MM OR 28.6MM X 350MM COIL SPRUNG SUSPENSION SEATPOST WITH 40MM OF TRAVEL AND ADJUSTABLE PRELOAD.
SADDLE	EXTRA WIDE CRUISER STYLE SADDLE WITH SOFT FOAM; REAR FACING PEDEGO LOGO; 265MM L X 265MM W.
RIMS	EXTRA STRENGTH DOUBLE WALL; LIGHTWEIGHT ALUMINUM ALLOY; 12G X 36 HOLE.
SPOKES	BLACK HEAVY DUTY 12 GAUGE STAINLESS STEEL SPOKES WITH BRASS NIPPLES.
GRIPS	PEDEGO SYNTHETIC LEATHER GRIP WITH HAND STITCHING AND FOAM PADDING; COLOR MATCHED BALLOON PACKAGE.
HANDLEBAR	BLACK CRUISER STYLE; HI-TEN STEEL; 25.4MM STEM CLAMP DIAMETER; 26" & 29" CLASSIC 690MM WIDTH / 26" STEP THRU 620MM WIDTH / 24" STEP THRU 580MM WIDTH.
STEM	ALUMINUM ANODIZED BLACK QUILL STYLE; 100MM LENGTH; 30° RISE; 25.4MM HANDLEBAR CLAMP DIAMETER; HEIGHT ADJUSTABLE 0-60MM; FOR 1 ½"(28.6MM) THREADED STEERER TUBE.
TIRES	SCHWALBE FAT FRANK 26" X 2.35"; SCHWALBE BIG APPLE 24" X 2.0"; BIG APPLE 29" X 2.35" WITH RACE GUARD KEVLAR FLAT PROTECTION; SLIME INNER TUBE SEALANT; SCHRADER VALVE.



SPECIFICATIONS

Extras

FRONT: LED WITH ADJUSTABLE MOUNT 40 LUX (200 LUMENS); REAR: LED BUILT INTO **LIGHTS** BATTERY; BOTH POWERED BY MAIN BATTERY AND CONTROLLED BY DISPLAY.

KICKSTAND BLACK ALUMINUM ALLOY CENTER KICKSTAND; ADJUSTABLE LENGTH COMPOSITE FOOT.

CUSTOM PEDEGO TOOL KIT: 6" ADJUSTABLE WRENCH (UP TO 15MM), 12/13G SPOKE **TOOL KIT** WRENCH, T25 TORX WRENCH, 6MM HEX WRENCH, 5MM HEX WRENCH WITH #2 PHILLIPS

SCREWDRIVER, 4MM HEX WRENCH.

Weight

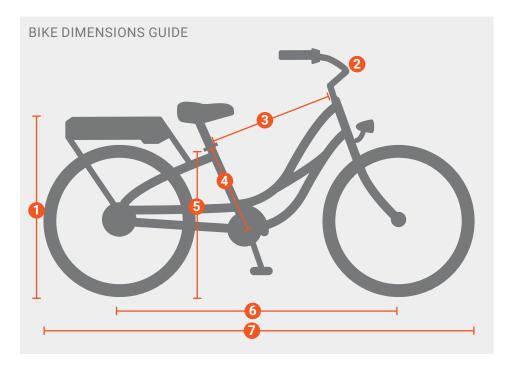
BIKE (NO BATTERY) STEP TRHU 24": 49 LB; STEP TRHU 26": 53.6 LB; CLASSIC 26": 53.2 LB; CLASSIC 29": 58.4 LB.

BATTERY 48V/15Ah: 9.2 LB; 48V/10Ah: 8.8 LB.

> *Specifications subject to change. All bicycle weights do not include a battery. Due to manufacturing tolerances of the individual components the overall bike weight may vary +/- 5%.

DIMENSIONS

Interceptor Step-Thru 24"

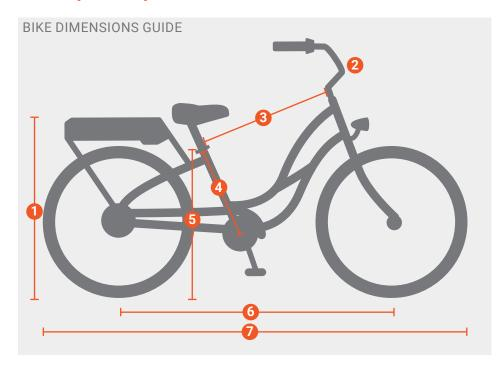


- REAR HEIGHT **29**" (737mm)
- 2 HANDLEBAR WIDTH 23" (584mm)
- SEAT TUBE TO HANDSET **22**" (559mm)
- 4 SEAT CLAMP TO CRANK 14" (356mm)
- **5** SEAT CLAMP TO GROUND **24**" (610mm)
- 6 AXLE TO AXLE 45" (1143mm)
- **6** END TO END **69**" (1753mm)



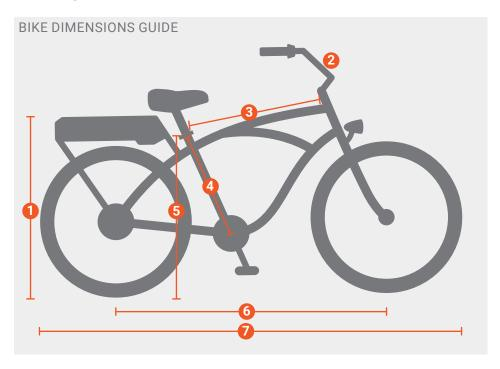
DIMENSIONS

Interceptor Step-Thru 26"



- 1 REAR HEIGHT 31" (787mm)
- 2 HANDLEBAR WIDTH 25" (635mm)
- 3 SEAT TUBE TO HANDSET 24.25" (616mm)
- 4 SEAT CLAMP TO CRANK 16" (406mm)
- 5 SEAT CLAMP TO GROUND 27" (686mm)
- 6 AXLE TO AXLE 48" (1219mm)
- **75 END TO END 75**" (1905mm)

Interceptor Classic 26"

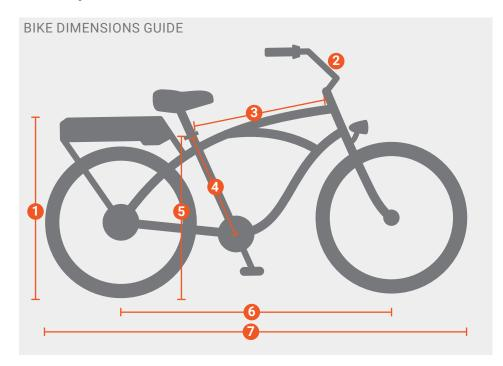


- 1 REAR HEIGHT 31" (787mm)
- 2 HANDLEBAR WIDTH 27" (686mm)
- 3 SEAT TUBE TO HANDSET 24.25" (616mm)
- 4 SEAT CLAMP TO CRANK 17.5" (445mm)
- 5 SEAT CLAMP TO GROUND 27" (686mm)
- **6 AXLE TO AXLE 48** (1219mm)
- 75" (1905mm)



DIMENSIONS

Interceptor Classic 29"



- 1 REAR HEIGHT 34.5" (876mm)
- 2 HANDLEBAR WIDTH 27" (686mm)
- **3 SEAT TUBE TO HANDSET 23.25**" (591mm)
- 4 SEAT CLAMP TO CRANK 18.5" (470mm)
- **5 SEAT CLAMP TO GROUND 29.25**" (743mm)
- **6** AXLE TO AXLE 48" (1219mm)
- **7** END TO END 77.5" (1969mm)

